

CORPORATE PRESENTATION

10th Credicorp Conference September 2023















ABOUT US

Overview



1 INSTALLED CAPACITY (%)

Thermoelectric 53% Hydroelectric 41% Photovoltaic 6%

2 MARKET SHARE 1



3 OWNERSHIP (%)





PERÚ: 1 Power Plant 573 MW









ABOUT US

Our Strategy





ASSET BASE OPTIMIZATION

GROWTH IN RENEWABLES

B2B CLIENTS



EXPANDING OUR LIMITS

ENERGY SOLUTIONS
TX ENABLING

GROWTH AND INT. DIVERSIFICATION



NEW BUSINESSES OPPORTUNITIES

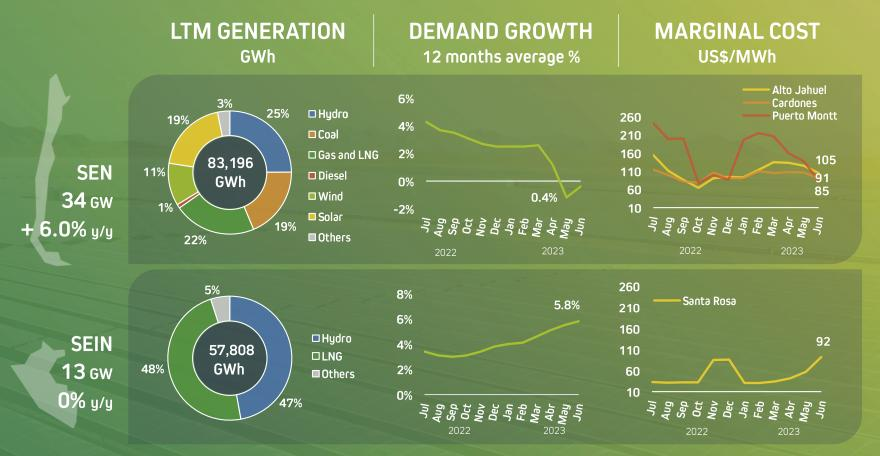
WATER

GREEN H₂





Markets Update











Regulatory framework

LATEST UPDATES

IMPACT

ADVANCE LEVEL PROGRESS STATUS



REVS Promotion

Promotes REV's participation through increasing renewable generation targets.









Price stabilization mechanism for regulated client tariffs

Aims to avoid electricity tariffs increases to regulated clients.









Storage Promotion

Aims that isolated storage systems be remunerated for the energy and power injected into the system.









New Rules for Regulated Auctions

Aim is to reduce the risks of the regulate auctions for Gencos.















Regulatory framework

UNDER DISCUSSION



ADVANCE LEVEL PROGRESS STATUS



Initial Agenda for "Second half" Regulatory Agenda

Ministry of Energy presented a series of measures to improve the current state of the national electrical system.









Decarbonization process

Aims to accelerate coal-fired facilities phasing out.









Green Hydrogen Promotion

Seeks to promote a national market and the development of a green hydrogen industry.









Energy Transition Bill

Aims to achieve enabling conditions in the power industry in order to be a carbon neutral country by 2050 and boost the country's local economies.





COMMERCIAL STRATEGY



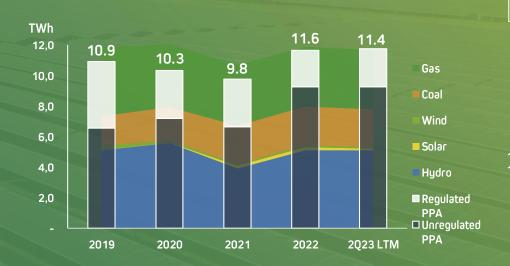


Enhancing our core business

1 LEVEL OF COMMITMENT BACKED BY GENERATION

Our PPAs are backed by an optimum balance of cost-efficient generation

Cost structure adequately reflected in pricing and asset management



SEGMENTATION BY INDUSTRY 1 Other Industries Commerce and Food 7% 7% Agriculture and farming 5% 73% Eneray **Foresty** Warehouseing Mining Education PPA's AVERAGE LIFE ■ Regulated Customers □ Unregulated Customers 12 8 years 9

2025

2023

2024

2027

2026

COMMERCIAL STRATEGY (9)





Expanding our limits with B2B energy solutions





Energy Services are part of our value proposal



Building's energy efficiency advisory & Certification



Energy Monitoring & Controlling Services

 $^{\circ}$ x2



Implementation and Operation of Energy Management Systems





Utility Bill Management



KEY FINANCIAL FIGURES









Overview



EBITDA 2Q23 LTM

US\$792 mm

US\$708 mm 📵 US\$84 mm 2Q23 US\$134 mm

US\$0,2 mm



CASH

US\$950 mm



CAPEX 2Q23 LTM

US\$449mm

US\$428 mm 📦 US\$21 mm 2Q23 US\$143 mm

US\$ 4 mm



NET DEBT / EBITDA

1.5 x



DIVIDEND POLICY

50%



INTERNATIONAL RATINGS

Baa2 BBB+ **BBB**

BBB-BBB-

Moody's

Fitch

S&P

DEBT STRUCTURE SNAPSHOT









Prudent financial management

AMORTIZATION STRUCTURE (US\$ million)



FINANCIAL DEBT PROFILE

US\$2,000(*) mm

- US\$1,760 million
- US\$240 million

4 bonds and 1 bank loan

100% USD 92% Fixed rate

3.8% Interest Rate average
6.8 years average life

LAST QUARTER RESULTS



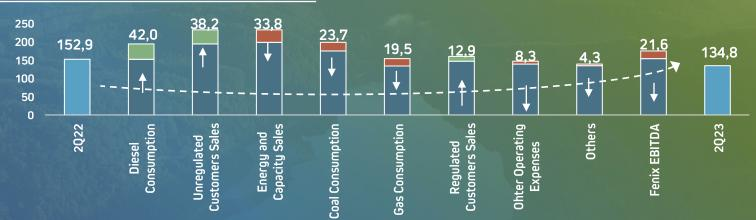




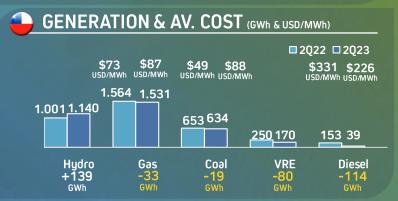


EBITDA 12% lower than 2Q22









LAST QUARTER RESULTS



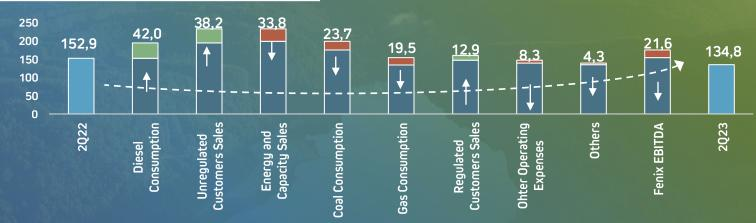






EBITDA 12% lower than 2Q22





39

Spot



108

Unregulated





Regulated

LAST QUARTER RESULTS









2023 Fenix Major Maintenance

MAIN SCOPE

- ✓ Major inspection in all turbines and M.A.G.I.C inspections of electrical generators.
- ✓ Maintenance of Gas Turbine and Steam Turbine auxiliaries.

DURATION

- \checkmark Originally scheduled for 45 days, from March 29th to May 12th.
- ✓ Delays in testing and evaluation of critical equipment carried out by the supplier extended the plant's maintenance by an additional 26 days.

IMPACT

 \checkmark This delay had a negative impact of US\$22 MM in Fenix results in 2Q23 .



LATEST RELEVANT TOPICS

Nehuenco 1 filter area fire



MAIN SCOPE

- ✓ On August 4th, a fire on U1 Nehuenco Complex's gas turbine filter area was declared
- ✓ No people injured
- ✓ Nehuenco 1 is carrying out its major maintenance until the end of September. It was not operating at the time of the incident
- ✓ The causes and impact of the accident are being investigated.
- ✓ Nehuenco U2 and U3 were not affected

IMPACT

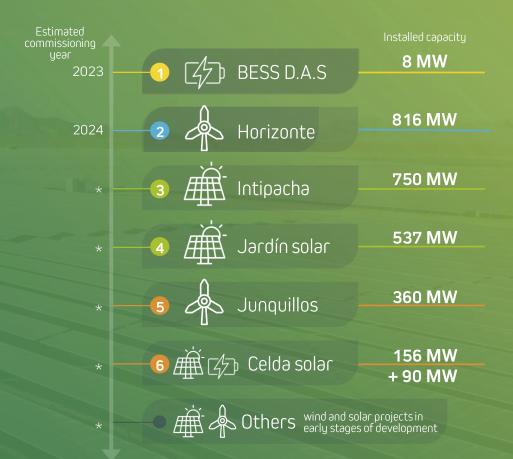
- ✓ Estimated commissioning date, December 18th
- ✓ Spare parts available
- ✓ Insurance coverage applicable



PIPELINE OF PROJECTS



Attractive portfolio of growth options





6

3 4

2

- Commissioning
- Under construction
- Environmentally approved
- Under environmental assesment



1,176 MW



1,443 MW



98 MW

TOTAL: 2,717 MW

5

PIPELINE OF PROJECTS





Attractive portfolio of growth options

59% total progress 🖓



2024

Horizonte

13 turbines Out of 140 with 5.83MW installed capacity each



CAPEX (US\$ million)







85% progress

Construction of internal roads, platforms and foundations.



65% progress

Substations, transmission lines and medium voltage network.

INTERNATIONAL INVESTMENT THESIS





Incorporating new geographies would allow Colbún to expand its growth potential and diversify its portfolio.



SCALE

The electricity industry is a business that requires scale to deliver efficiencies in:

- ✓ Development
- ✓ Construction
- ✓ Operation
- ✓ Generation assets commercialization



DIVERSIFICATION

New geographies would make it possible to diversify certain systematic risks in the countries where Colbún currently operates:

- ✓ Political
- ✓ Regulatory
- ✓ Socio-environmental
- Demand stagnation
- ✓ Hydrological
- ✓ Among others

NEW BUSINESSES OPPORTUNITIES





Infrastructure developments with high energy component



WATER

- Desalination
- Conduction
- Industrial processing



GREEN H2

- Local market Pilot program developing
 - ✓ Airport Hub
 - ✓ Nehuenco Project
- International market
 Joint Venture Export Projects
 - ✓ Sumitomo MOU

NEW BUSINESSES OPPORTUNITIES





Next decade goals



WATER

2 ~1.500 l/sec

Projects Total Capacity



1

Export projects with investment decision

Domestic

Domestic projects operating

SUSTAINABILITY











ENVIRONMENTAL



Add 4,000 MW of renewable energy by 2030



Lower CO. emission factor (ton CO₂e/MWh)

Efficient water use:





98% of ash

recovery by 2025



management

SOCIAL



Clients:

Maintain a Net Promoter Score (NPS) above 50 points



Workers:

- Increase female participation to 25% of the workforce bu
- Maintain a Promoter Score above 88 points



Other internal goals:

Stakeholders' engagement indicators:

- Suppliers

GOVERNANCE



Board of Directors and Senior Management continuous engagement

Risk Management Committee



Focus on ESG goals and commitments



Stakeholders engagement



Highest standards in information/ communication



ANNEXES

ABOUT US

Board of Director's highlights



Members



Hernán Rodríguez Wilson Chairman



María Emilia Correa Pérez



Jaime Maluk Valencia Independent



Bernardo Larraín Matte Vice-Chairman



Vivianne Blanlot Soza



Rodrigo Donoso Munita



Marcela Angulo González



Francisco Matte Izquierdo



Juan Carlos Altmann Martín

Knowledge and skill matrix 1

Strategy

Compliance (GRC)

Digital Security















Knowledge of the energy industry.....

Corporate Governance, Risk and

Executive track record

Innovation, Transformation and





























Environmental and Social



















Seniority years



Between 9 and 12 uears old



More than 6 and less than 9 years old



Between 3 and 6 uears old



Less than 3 years

KEY FINANCIAL FIGURES 2





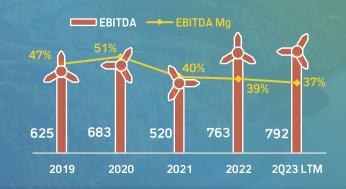




Overview



1. EBITDA & EBITDA MG (US\$ million & %)



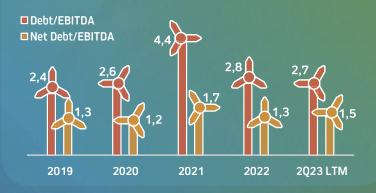
2. NET INCOME (US\$ million)



3. DEBT & NET DEBT (US\$ million)*



4. DEBT/EBITDA & NET DEBT/EBITDA (x)*



KEY FINANCIAL FIGURES





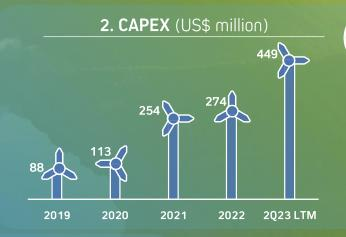




Overview









3. DIVIDEND (US\$ million)









Chile's projects under construction or under environmental studies assessment





North Zone (Arica to Maitencillo)

17,942 MW



3,370 MW



100 MW

Others: **4,083 MW**

Central Zone

(Maitencillo to Curicó)



7,000 MW



1,054 MW

Others: 825 MW

South Zone

(Curicó to Puerto Montt)



2,005 MW



6,376 MW

Others: 490 MW

Austral Zone

(Puerto Montt to the South)



271 MW

Others: 55 MW



26,947 MW



10,017 MW



1,154 MW

Others: **5,453 MW**

TOTAL: **42,417 MW**









Perú's projects under construction or under environmental studies assessment





200 MW



6,768 MW

Central Zone



1,094 MW



5,189 MW

South Zone



10,937 MW

1,329 MW



Ancash •



Arequipa

12,231 MW

13,286 MW

TOTAL: 25,517 MW

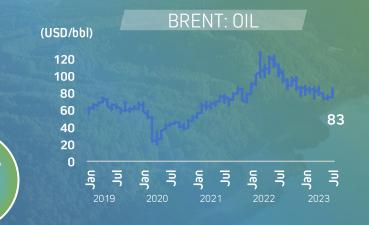






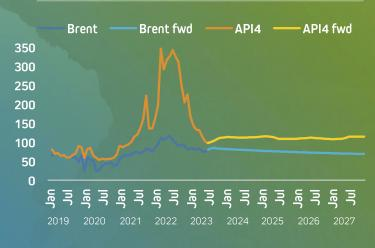


Fossil fuel prices













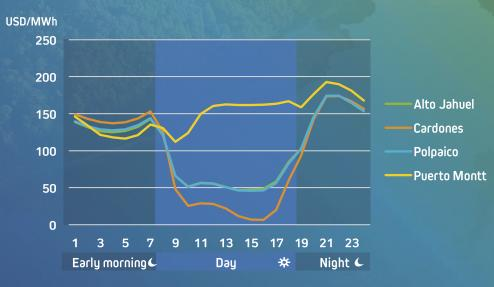


System's volatility



TRANSMISSION INFRASTRUCTURE CONGESTED

Hourly average marginal cost Jun22-Jul23 (LTM)







LATEST RELEVANT TOPICS



Hydrological conditions August 2023

COLBÚN RESERVOIR LEVEL AND ACCUMULATED ENERGY (m.a.s.l & GWh)





HISTORICAL COLBÚN S.A HYDRO GENERATION (GWh/day)



LATEST RELEVANT TOPICS

Hydrological conditions August 2023



ACCUMULATED RAINFALLS (mm)



HYDROELECTRIC GENERATION (TWh)



COMMERCIAL STRATEGY &









Upcoming auctions





Unregulated clients demand 2023-2030 (TWh)



LAGR: 2.7%	
Growth and new demand	10,7
Other available contracts	21,0
Colbún contracts to be recontracted	6,5
Existing contracts	21,5

Between 2023 and 2030, 38 TWh of energy from unregulated clients will be needed to contract

MARKET CONDITIONS / E









REVS promotion



REVS PROMOTION BILL

2030

60% of REVS annually At least 40% of REVS in each temporary block

COLBÚN PROPOSAL

Establish goals in line with Chile's commitment

2030 = **80%** renewable

2040 = **90%** renewable

2050 = **100%** renewable

- Definition of renewable energy: eliminate concept of non-conventional energy
- Include hydroelectric technology
- Increase percentage to 80% by 2030 and review goals by 2026
- Eliminate hourly block quotas









Price stabilization mechanism



PEC 1

- **US\$1,350 million** limit reached in February 2022
- **US\$ 126 million** receivables sold during 2022
- **US\$ 19 million** of receivables sold on 2023, associated to the last decree

PEC 2

- US\$1,800 millions limit
- US\$35 million of exceeds confirmed and request for payment to the Ministry
- US\$ 52 million PEC2 accumulated until June23









New Rules for Regulated Auctions



INTRODUCING THREE GEOGRAPHICAL ZONES

- Zone 1: Parinacota-Maitencillo
- Zone 2: Nogales.Rapel
- Zone 3: Curicó-South

SYSTEM COST PAST-THROUGH TO CLIENTS

- Gencos will be allowed to pass on the systemic cost into the contracts
- Systemic cost that are not capture by spot price to the client

INCREASED PPA LENGHT

• Increase to 20 years from the current 15 years

ENERGY STORAGE BILD MORE COMPETITIVE

 Adjusted downwards by US\$0,15/MWh for every GWh offered in each block









"Second half" regulatory agenda



STORAGE PROMOTION

- C&O Regulation
- Promotion in strategic S/S
- Environmental assessment technical guide

OPERATION FLEXIBILITY

- Technical minimums review and adjustments
- Modernization of the power system operation

SUPPLIER RISK MITIGATION

- Green tax compensation adjustment
- Supply auctions modernization

POLITICAL, REGULATORY AND **URGENT ACTIONS**

- Energy Transition Bill
- Decarbonization Plan
- Urgent Works Open Season









Attractive portfolio of growth options



Diego de Almagro

ī		
	1	
L		
_	7	
Z	2	

Estimated capacity	8 MW, 4 hours
Net annual generation	648 GWh
Estimated capacity factor	35%
Land surface	330 hə
Connection point	S/S Illapa 220 kV (2.6 km)
Env. Impact Study	Approved
Estimated COD	PV in operation BESS Dec 2022

Location: Atacama Region

PIPELINE OF PROJECTS









Attractive portfolio of growth options



KEY INDICATOR

Horizonte Wind Farm Project

Estimated capacity

816 MW - 140 Wind Turbines

Net annual generation

2,450 GWh

Estimated capacity factor

34,5%

Land surface

8,000 ha

Connection point

Parinas S/S 500/220 kV (9,7 and 15,8 km)

Env. Impact Study

Approved for 980 MW

Estimated COD

Nov 2024

Main Contracts

EPC WT - Enercon BoP Civil - Strabag

BoP Electric - Sigdo Koppers

Location: Antofagasta Region











Attractive portfolio of growth options



Intipacha

ľ		y	A))
	1		1	4	
l	()	
Ì	1				
ļ					
		3	1		
l					
	_				
7	•				
ŀ					
(_			
	1				
			П		1

Estimated capacity	750 MW
Net annual generation	1,335 GWh
Estimated capacity factor	35%
Land surface	736 ha
Connection point	SE Crucero 220 kV
Env. Impact Study	Approved
Estimated COD	4Q22

Location: Antofagasta Region









Attractive portfolio of growth options



Jardín Solar

	1	2		
			4	
		-	4	
1				
2			5	
Ì	2		1	
L			1	
	1			
		Ī	Ī	
		1		
ĺ		Ĺ	ľ	
				1
		4	4	

Estimated capacity	537 MW
Net annual generation	1,500 GWh
Estimated capacity factor	35%
Land surface	1,000 hə
Connection point	S/E Nueva Pozo Almonte 220 kV
Env. Impact Study	Approved
Estimated COD	Waiting for commercial opportunity



PIPELINE OF PROJECTS









Attractive portfolio of growth options



Junquillos

KEY INDICATOR

Estimated capacity

360 MW

Net annual generation

1,946 GWh

Estimated capacity factor

30%

Land surface

6,200 ha

Connection point

S/E Mulchén 220 kV (Colbún)

Env. Impact Study

Under environmental assesment

Estimated COD

None yet

Location: Bio-Bío Region



PIPELINE OF PROJECTS









Attractive portfolio of growth options

Celda Solar

Y INDICATORS

Estimated capacity	156 MW – 90 MW BESS, 5 hours	
Net annual generation	428 GWh	
Estimated capacity factor	33%	
Trnasmission Line	3.5 km	
Connection point	S/E Roncacho 220 kV	
Env. Impact Study	Under environmental assesment	
Estimated COD	None uet	

Location: Arica Region

SUSTAINABILITY

2022 Milestones



ENVIRONMENTAL



4,000 mw of renewable energy

- ✓ 230 MW added
- ✓ 816 under construction
- √ 1,803 MW in the pipeline

Lower CO₂ emission factor (Ton CO₂e/MWh):

√ 15% reduction compared to 2021



Efficient water use:

- 16% reduction nonoperational water compared to 2021
- ✓ 8% reduction operational water compared to 2021



Waste management:

78% of ash recovery

SOCIAL



Clients:

✓ NPS: 78 points



Workers:

22,2% female participation



Suppliers:

ESG indicators inclusion on

GOVERNANCE



Increase in independent Directors number



Greater linkage of ESG goals to Executives and Employees variable compensation



Financial risk measurement associated with climate change (TCFD)



Certification in cybersecurity standards (NERC-CIP)



CORPORATE PRESENTATION

10th Credicorp Conference September 2023













