

- 1. COMPANY OVERVIEW
- 2. MARKET OVERVIEW
- 3. COMMERCIAL STRATEGY
- 4. FINANCIAL REVIEW



Company overview

Fenix OPERADA POR COLBUN

Fenix Power: a relevant & efficient CCGT in Peru

THE COMPANY



One of the most efficient CCGT in Peru

Based on Heat Rate



40 miles south of Lima

Capital of Peru and largest city of the country



567 MW

Gross effective capacity



3.4 TWh /year

Average net annual generation

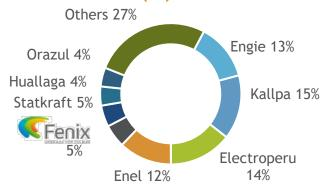


2.8 TWh / year

Long term contracts

Cash US\$ 27 m

MARKET SHARE¹ (%)



KEY FIGURES



LTM EBITDA

US\$**68** mm



International Ratings

BBB- Stable Fitch

BBB- Stable

Ba1 Stable

Moody's

Note: All figures as of Sep20 ¹ Based on generation LTM

Company overview

Highly experienced shareholders









BLUE BOLT¹

36%

- Chilean power generation company
- 3rd largest player in the SEN (Chile's main grid), with 16% of market share in terms of generation
- 3,811 MW of installed capacity
- Matte Group as Controlling shareholder

CONSOLIDATED MAIN FIGURES

■ EBITDA LTM: US\$686 mm

Total assets: U\$\$6.7 bn

- One of the largest investment funds managers in Peru
- Mainly dedicated to investments in infrastructure projects
- Key investors: 3 private pension funds, a state pension fund and COFIDE
- Established by the Government of the Emirate of Abu Dhabi (Aa2/AA/AA)
- One of the largest global sovereign wealth funds
- Globally diversified investment portfolio
- Relevant experience as a partner and financial investor

- 1. COMPANY OVERVIEW
- 2. MARKET OVERVIEW
- 3. COMMERCIAL STRATEGY
- 4. FINANCIAL REVIEW

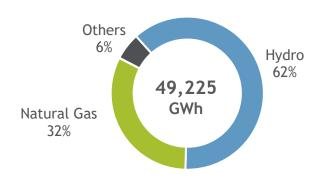


Market overview

Power industry dynamics in Peru

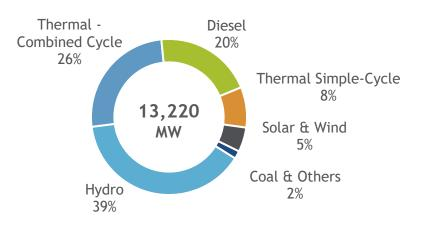


GENERATION LTM



- Stable regulatory framework
- US\$ currency denominated market
- Investment grade country
- High growth potential

INSTALLED CAPACITY BY TECHNOLOGY



DEMAND GROWTH (12 month average %)

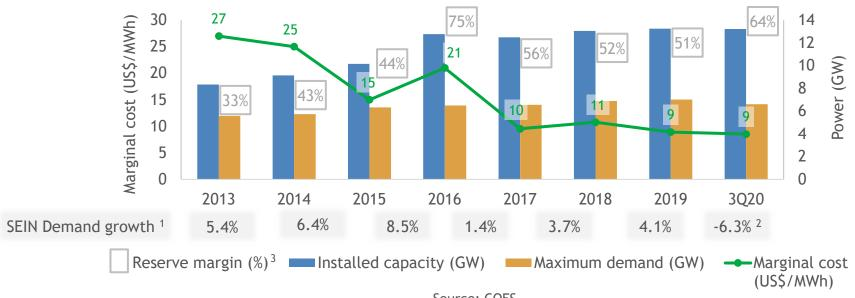


Market overview

Fenix OPERADA POR COLBUN

Marginal cost & demand in Peru

- Oversupplied market in the last years has pushed down marginal costs
- Marginal costs are affected by take or pay schemes of gas contracts and by price declaration strategies



Source: COES

¹ In GWh.

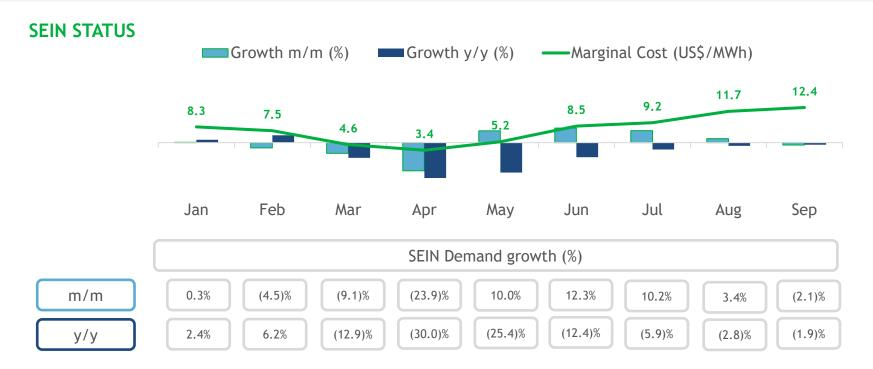
² LTM figure. According to the latest monthly report of COES - Sep20.

³ Considers firm capacity, according to COES methodology.

Market overview



COVID19 potential impacts



FENIX STATUS

- Measures to protect the health of our stakeholders and to the ensure the security of the energy supply
- Home office model for almost 100% of the headquarters workers
- Workers with critical functions are maintained on site with the necessary safeguards
- Our power plant is operating normally and the fuel supply for the operation (LNG) has not being affected
- Regarding the system's power demand, since March 16th, it has recorded a decrease of 2% until September (-3.5% Q20/Q19)

- 1. COMPANY OVERVIEW
- 2. MARKET OVERVIEW
- 3. COMMERCIAL STRATEGY
- 4. FINANCIAL REVIEW



Commercial strategy

Commercial policy



Contracting a relevant portion of capacity

Fenix maintains a relevant base of long-term PPAs



Solid customers base

Creditworthy counterparties

Most of Fenix PPAs are signed with the main distribution companies of Peru

Indexation formulas

PPAs indexed to dollar and fuel prices, in order to mitigate exchange risk and reduce volatility

Commercial strategy

Operational long-term contracts



1. NATURAL GAS SUPPLY

Counterparty: Camisea Consortium

Expiration: December 2029

NATURAL GAS TRANSPORT

Counterparty: TGP

Expiration: May 2032

3 GAS DISTRIBUTION & O&M

Counterparty: CALIDDA

• Expiration: March 2035

4. ELECTRIC TRANSMISSION & O&M

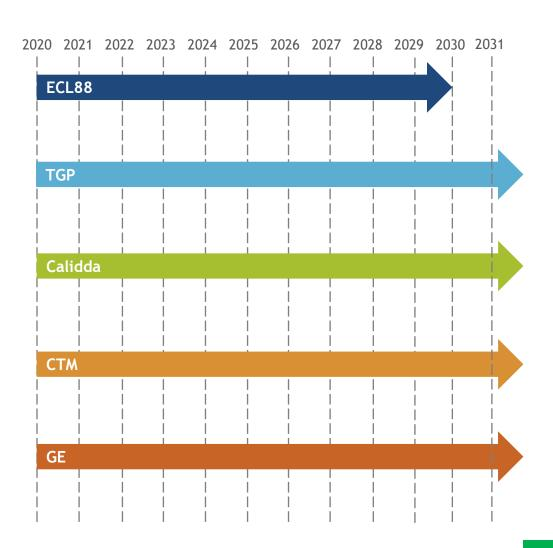
• Counterparty: Consorcio Transmantaro S.A.

Expiration: February 2033

5. CONTRACT SERVICE AGREEMENT

Counterparty: GE

Major inspections



Commercial Strategy

Gas Supply Agreement



1 PLUSPETROL NEW CONTRACT - KEY FACTORS

	Previous Contract	Current Contract
Expiration	August 2022	December 2029
Take or Pay	90%	45% in average (Seasonal Take or Pay)
Maintenance period stipulated	20 days	45 days

Commercial strategy

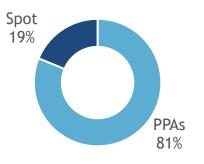


Stable cash flow profile supported by long-term PPAs

PPAs PROFILE

- Average life of long-term PPAs of 4 years
- US\$ indexation
- ~76% contracted until 2023
- Strong AAA locally-rated off takers

ENERGY SALES LTM (%)



PPAs PORTFOLIO (TWh)



- 1. COMPANY OVERVIEW
- 2. MARKET OVERVIEW
- 3. COMMERCIAL STRATEGY
- 4. FINANCIAL REVIEW

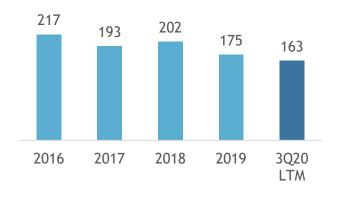


Financial review

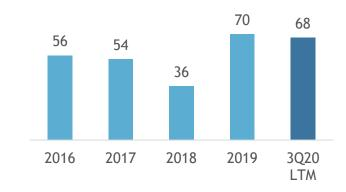
Financial figures



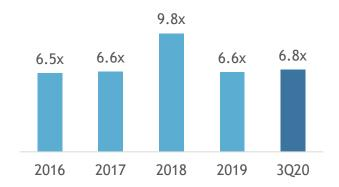
1. OPERATING REVENUES (US\$ million)¹



2. EBITDA (US\$ million)



3. GROSS DEBT/EBITDA LTM (x) ²



4. FINANCIAL EXPENSES COVERAGE (x)



¹ From 2019 onwards, tolls revenues and costs are presented on a net basis

² From 2019 onwards, includes financial leases

Financial review

Long term debt profile



1. DEBT PROFILE

US\$305 million - Bond

US\$ 117 million - Calidda Leasing¹

US\$14 million - CTM Leasing

2. FENIX BOND ISSUANCE

Amount outstanding: US\$305 mm

Average life: 5.2 years

• Coupon: 4.317%

Maturity: Sept-27

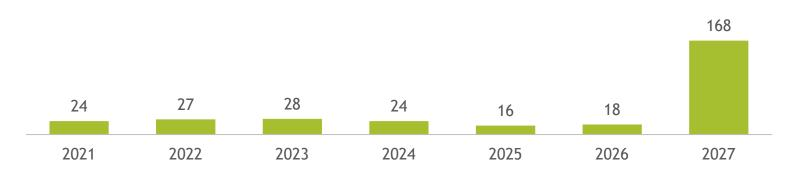
Format: 144A/Reg S

Repayment profile: Amortizing, bullet 44%

■ 100% USD

100% Fixed rate

3. BOND AMORTIZATION STRUCTURE (US\$ million)



¹ Accounted as financial debt according to IFRS16

Financial review

Cash Support Agreement



- Fenix's shareholders signed a Cash Support Agreement that provides Fenix additional liquidity to meet its debt service payments.
- The agreement provides Fenix with a committed credit line from Colbún and the support from the remaining shareholders in case of a shortfall to repay its debt service.

Counterparties	Shareholders & Fenix	
Availability period	3 years	
Total amount	~US\$100 mm	
Contribution instrument (if drawn)	Subordinate loan maturing on September 20, 2028 (one year after the senior unsecured notes maturity date)	

Fenix news





Fenix presents Plan for the Vigilance, Prevention and Control of COVID-19

In order to establish guidelines for the management of the risk of COVID-19 propagation during the development of its operational activities and the health care of its workers, this document was prepared by the team of doctors of Fenix's occupational health provider and the HSE area; approved by the Joint Committee on Safety and Health at Work and the General Management of Fenix; and presented to the different Peruvian state entities.



Fenix gives 1500 serological tests to Microred de Salud de Chilca

This action is part of the Fenix campaign "Let's share our best energy" and seeks to create an epidemiological fence and actively fight against the spread of COVID-19. It will also help to complement the work that health professionals have been doing in this Maternal Center.



Fenix Performs "First Day of the Fenix Client"

Fenix performs "First Day of the Fenix Client", with the objective strengthening a close and valuable relationship with its clients, and more so in such complex moments as the one the country is going through. The event, in addition to presenting the projects and the commercial management policy of the company, also served to provide valuable information on the economic and business environment nearby and energy efficiency solutions.

Key takeaways



1. Attractive long-term growth prospects:

Peru's generation industry is currently affected by short-term factors, but continues to exhibit high growth potential in the medium/long term

2. Highly efficient CCGT:

Strategically located asset, close to demand hubs and to the SEIN substation (Chilca) Highly efficient plant with low and flexible variable costs

3. Relevant asset in Peru:

Fenix is the 5th largest power generation company of Peru

4. Strategic investment for its shareholders:

Strong sponsorship from highly experienced shareholders, including a key power generation player in Chile and leading asset managers

5. Highly-experienced management:

Management with vast knowledge of the power industry

6. Long-Term PPAs & Operational Contracts:

Attractive long-term PPAs with creditworthy counterparties

