

CREDIT OPINION

26 July 2024

Update



RATINGS

Colbun S.A.

Domicile	Santiago, Chile
Long Term Rating	Baa2
Туре	LT Issuer Rating - Dom Curr
Outlook	Stable

Please see the <u>ratings section</u> at the end of this report for more information. The ratings and outlook shown reflect information as of the publication date.

Contacts

Daniela Cuan +54.11.5129.2617 VP-Senior Analyst daniela.cuan@moodys.com

Cristiane Spercel +55.11.3043.7333
Senior Vice President/Manager
cristiane.spercel@moodys.com

» Contacts continued on last page

Colbun S.A.

Update following rating affirmation

Summary

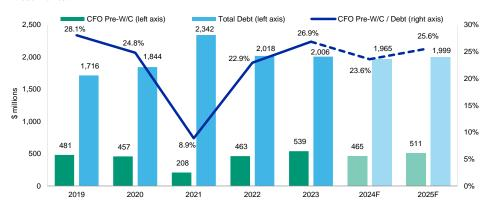
<u>Colbun S.A.</u>'s (Colbun, Baa2 stable) credit quality reflects that, in spite of the company's growth plans that include but are not limited to the recently announced acquisition of <u>Inversiones Latin America Power SpA ("ILAP", B1 Stable</u>), it will continue to report credit metrics that support its credit profile.

Further supporting the credit profile is the company's active commercial policy that seeks extended contractual terms primarily with new unregulated customers to be supplied from its own generation sources.

Colbun currently presents an adequate energy balance, with a power generation output that matches its contractual PPA obligations. With ILAP's acquisition plus the start of operations of its Horizonte wind project (816MW) expected by early next year, the company will not only further diversify its asset base but also enhance its geographic footprint in Chile. Nevertheless, it still is exposed to carbon transition risks, given it owns coal and gas fired assets that produce the remaining 50% of expected consolidated output.

Exhibit 1

Metrics will remain adequate for the rating level in the next 12-18 months despite higher investments.



All figures and ratios are based on adjusted financial data and incorporate Moody's Global Standard Adjustments for Non-Financial Corporations. Periods are fiscal year-end unless indicated. Projected figures reflects Moody's Ratings estimates. Source: Moody's Financial Metrics™

Credit strengths

- » Scale and market position in Chile
- » Prudent commercial policy
- » Equilibrium of its energy balance
- » Sound credit metrics
- » Low exposure to price-stabilization (PEC)

Credit challenges

- » Declining power prices adding pressure to margins
- » Exposure to water stress and high fuel prices, mitigated by increased renewable output
- » Growth strategy in place that could entail an increase in debt and operational obstacles

Rating outlook

The stable rating outlook incorporates our expectation that Colbun will be able to sustain a ratio of CFO pre WC/Debt above 20%, despite some execution risks pursuant its growth initiatives and higher than historical leverage through 2026.

Factors that could lead to an upgrade

The rating could be upgraded if Colbun extends its contracted position further at price levels that lead to a sustained improvement in its credit metrics, such that its interest coverage is above 8.0x; CFO pre-WC/debt is above 35% retained cash flow (RCF)/debt is above 15%.

The diversification and expansion of operations into other markets that have stable, creditor-friendly regulatory frameworks could also have a positive impact on the rating.

Factors that could lead to a downgrade

A downgrade of Colbun's rating would be triggered if the company is unable to sustain its revenue profile, leading to a shorter-than-expected weighted average contracted life and limited cash flow visibility; it were to undertake large, debt-funded acquisitions; its liquidity deteriorates significantly; or we perceive a weakening in the regulatory frameworks where it operates. Quantitatively, downgrade rating pressure would increase if, on a sustained basis, its interest coverage remains below 5.0x; CFO pre-WC/debt remains below 20% and RCF/debt remains below 10%

Key indicators

Exhibit 2

Colbun S.A.

	2019	2020	2021	2022	2023	LTM Mar-24
CFO Pre-W/C + Interest / Interest	6.8x	7.0x	3.5x	5.8x	6.7x	6.3x
CFO Pre-W/C / Debt	28.1%	24.8%	8.9%	22.9%	26.9%	26.4%
RCF / Debt	8.7%	14.5%	-47.9%	21.0%	9.5%	8.0%

All figures and ratios are based on adjusted financial data and incorporate Moody's Global Standard Adjustments for Non-Financial Corporations. Periods are fiscal year-end unless indicated.

LTM = Last 12 months.

Source: Moody's Financial Metrics™

This publication does not announce a credit rating action. For any credit ratings referenced in this publication, please see the issuer/deal page on https://ratings.moodys.com for the most updated credit rating action information and rating history.

Profile

Headquartered in Santiago, Chile, Colbun S.A. (Colbun) is an operational holding company engaged in power generation in Chile (86% of consolidated EBITDA in 2023); and Peru (Baa1 negative), through its controlling stake in Fenix Power Peru S.A. As of March 2024, the company had a total combined installed capacity of 4,034 megawatts (MW), of which 54% was thermal and 46% comprised renewable plants.

The company is controlled by the Matte Group, which holds 50% of Colbun's total capital. Matte Group has investments in the energy, financial, forestry, real estate and telecom sectors. The remaining owners are pension funds with 17%, Angelini Group 10% and 23% of shares publicly traded.

Recent developments

- » On July 24, 2024, Moody's Ratings affirmed Colbun's Baa2 Issuer and Senior Unsecured Ratings, with a stable outlook. The ratings' affirmation follows the company's announcement that it will acquire ILAP for an amount of \$401 million.
- » On June 28 2024, Colbun celebrated a contract for the acquisition of two wind farms to ILAP. The transaction will cost approximately \$400 million that will be funded with cash available. At the time the acquisition will be completed, ILAP will have no debt outstanding and we estimate it should contribute with an EBITDA of \$50 million per year. This acquisition will allow Colbun to continue strengthening its presence in the Atacama region, where it serves several power purchase agreements (PPAs) with mining companies. The transaction is subject to regulatory approvals and is expected to close in the third quarter of 2024.

Detailed credit considerations

Leading market position in Chile

Colbun has a leading position in the Chilean market, where it is within the three largest energy generators and accounted for 16% of the market share as of December 2023 in terms of energy production. Colbun energy generation is behind Enel Generacion Chile, the subsidiary of Enel Chile S.A. (Baa2 stable) and at around the same level than AES Andes S.A. (Baa3 stable). All of Colbun's Chilean assets are located in the south-central region of the country. The company has 3,467 MW of installed capacity in Chile and total energy generation of 13.0 terawatt-hours (TWh) in 2023.

Prudent commercial policy and manageable re-contracting risks supported by a diversified generation fleet

Colbun has an adequate contracted position, currently with an average life of 8 years and at least 14TWh contracted until 2029. We note the company has been shifting away from regulated contracts to PPAs through contracts with unregulated clients, the most recent with mining companies with long tenors (10-15 years). While in 2023 Colbun had commitments with regulated clients for about 27% of its contracted load, this amount will decline significatively to 4% in 2026 increasing its exposure to re-contracting risks.

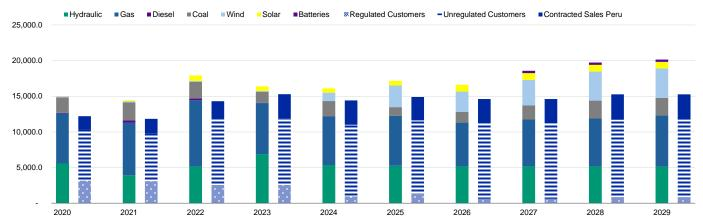
Colbun has continuously increased its customers' base and successfully renewed maturing contracts. We also acknowledge the diversity of Colbun's customer base (more than 300 unregulated clients), and its ability to negotiate collateral packages to mitigate the counterparty risk. These packages include corporate guarantees and letters of credit from creditworthy shareholders.

The company's commercial policy is further enhanced by its increasingly diversified generation fleet, with an increasing share of less expensive renewable sources of energy to supply its power commitments, particularly with Ilap's acquisition plus the start of operations of its Horizonte wind project (816MW) expected by the beginning on next year. With these additions to the portfolio, Colbun will present a well-diversified generation base, with more than 50% of its output coming from renewables (hydro, wind and solar. Colbun currently presents an adequate energy balance, with a power generation output that generally exceeds or matches its contractual PPA obligations, which we expected to be maintained over the upcoming years.

Exhibit 3

Colbun balance of power generation output and contractual PPAs obligation is adequate.

Amounts in TWh/year

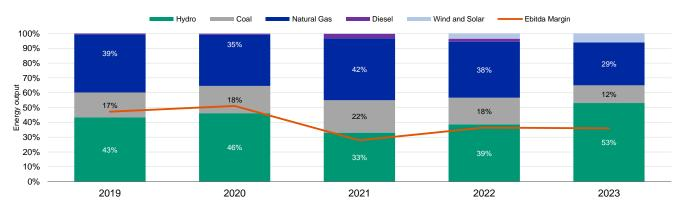


Source: Company reports and Moody's Ratings estimates

Better hydro conditions drove EBITDA improvement in 2023

Colbun's hydro generation in 2023 reached 42% of its total output improving from 33% in 2021, the dryest year in almost a decade, but still below historical average. The drought in 2021 together with higher thermal generation and high and coal and gas prices increased the company's variable costs, contributing to a lower EBITDA margin in 2021 as compared to historical margins. However, in 2022, hydro conditions improved and EBITDA margin grew to 36% from 28% in 2021. Moreover, in 2023 hydro generation contributed 42% of overall generation, natural gas dispatch reached 44% and coal contributed 9% of the energy while other sources provided 1%, with the remaining 4% coming from wind and solar, providing a similar margin than in 2022. The company's prudent commercial policy, in combination with its diversified and efficient energy generation fleet, has helped it cope with continued volatile hydro conditions.

Exhibit 4
Recovered hydro generation and margins in 2023



Source: Systep

Reservoir levels in the national system were at around 112% of the 20-year historical average as of December 2023, increasing from the 67% in December 2022. Hydro conditions improved in 2023 as a result of El Niño conditions which increased Colbun output in the 2023/2024 season resulting in higher profits than in the past two years.

Actual Stored Energy in Reservoirs Avg. Stored Energy in Reservoirs (2000-2020) 6.000 5,000 4.000 3.000 2.000 1,000 Sep-14 Dec-14 Mar-15 Jun-15 Sep-15 Dec-15 Mar-16 Sep-16 Mar-17 Sep-17 Dec-17 Jun-18 Sep-18 Dec-18 Jun-14 Jun-17 Mar-18 Mar-19 Jun-16 Dec-16

Exhibit 5
Reservoir level was around 112% of the 20-year historical average in 2023

Source: Systep

Credit metrics are expected to remain adequate for the rating level despite the important investment plan

With the exception of the very dry 2021 year, Colbun's historical credit metrics have been strong. In 2021, Colbun recorded weak credit metrics led mainly by the lower hydro generation caused by the drought in Chile coupled with temporary increase in leverage. Hydro generation was replaced by thermal generation, which increased the company's variable costs. However, since 2022 Colbun's metrics recovered and in 2023 cash interest coverage, measured as CFO pre-WC + interest/interest expense, improved to 6.7x from 5.8x in 2022, while CFO pre-WC/ debt improved to 26.9% from 22.9%. As of LTM March 2024 metrics were slightly deteriorated with CFO pre-WC + interest/interest expense, decreasing to 6.3x from 6.7x in 2023, and CFO pre-WC/ debt decreasing to 26.4% from 26.9% in 2023.

We expect the Colbun's credit metrics to remain strong, with its cash interest coverage around 7.3x and 7.9x in 2024 and 2025, respectively and CFO pre-WC/debt around 23%-25% in 2024-25 even as the company implements its capital investment program and distributes dividends to shareholders in accordance with its stated policy of 50% of net income. Colbun currently has a solid cash balance, and its investment plan is focused on a more diversified and cheaper-to-operate fuel resource base, which will help to sustain its EBITDA and EBITDA margins despite declining PPA prices. The company's growth plans entail additional debt, which in our view would lead to a transitory peak in leverage to around 4 times debt-to-EBITDA in 2026, but that would revert to the current levels of about 3 times once the planned investments mature and start producing incremental cash flows.

Continued appetite for renewable project development

In addition to maintaining its expansion within the region to countries with stable regulatory environments, the company has realigned its growth strategy to focus on Chile, with a pipeline of over 5 GW of renewables projects in the country (solar, wind and batteries) at different stages of development, plus an additional pipeline of 1.8GW in Peru. The business case is enhanced by the persistent low development costs and increasing technological efficiencies, which are likely to increase generation output per installed capacity, and a broader generation policy direction on the part of the government tied to decarbonization.

We expect the company to continue to pursue new investments at a moderate pace over the next three to four years, increasing its investment budget. Currently, the company has a big project under construction, the Horizonte wind farm (816 MW) with an approved investment of \$898 million, which is scheduled to be fully operational in early 2025. The company is also likely to continue its strategy of growing outside Chile and within Latin America, similar to its investment in Fenix Power Peru S.A. in 2015.

We expect the company to raise modest levels of additional debt to support this investment plan, based on our assumption that it will use a combination of its cash available and internal cash generation to support the plan while keeping distributions at 50% of net income.

ILAP's acquisition is in line with the company's growth strategy. As mentioned before, the acquisition price will be paid from its cash on hand (approximately \$1 billion at the end of March). At the time the acquisition will be completed, ILAP will have no debt outstanding and we estimate it should contribute with an EBITDA of \$50 million per year. This acquisition will allow Colbun to

continue strengthening its presence in the Atacama region, where it serves several power purchase agreements (PPAs) with mining companies while the acquired assets will continue to benefit from regulated PPAs, contracted at realtively high prices. The transaction is subject to regulatory approvals and is expected to close in the third quarter of 2024.

ESG considerations

Colbun S.A.'s ESG credit impact score is CIS-3

Exhibit 6

ESG credit impact score



Source: Moody's Ratings

Colbun's (CIS-3), suggests that ESG considerations currently have a limited impact on the company's credit rating. However, these considerations may have a more significant negative impact over time due to for example an acceleration of decarbonization targets in Chile. The company's investment strategy could potentially provide the company with an opportunity to adapt its operations to more stringent environmental requirements from both regulations and its clients.

Exhibit 7
ESG issuer profile scores



Source: Moody's Ratings

Environmental

Colbun's **E-3** issuer profile score reflects exposure to physical climate risks that are typical for utilities, including the exposure to the resource risks and to commodity prices as well as pollution from its coal operations. The company also faces exposure to carbon transition resulting from more strict environmental regulation in Chile that increases risk for certain coal assets in operation; however, these risks are partially offset by the company's diversified energy portfolio and its ongoing expansion of its renewable capacity.

Social

Colbun's **S-3** issuer profile score reflects moderate risks of adverse regulations due to social pressures or public concern over affordability issues that had recently manifested in Chile and that resulted for example in the temporary suspension of the electricity tariffs indexation.

Governance

Governance risk for Colbun (**G-3** issuer profile score) reflects the company's prudent financial profile and management track record. Colbun is a publicly traded company, and its stock is listed on the Santiago Stock Exchange and the Chilean Electronic Stock Exchange.

The company is controlled by the Matte Group, which owns 49% of the company's shares, which shows some concentration on its shareholding structure.

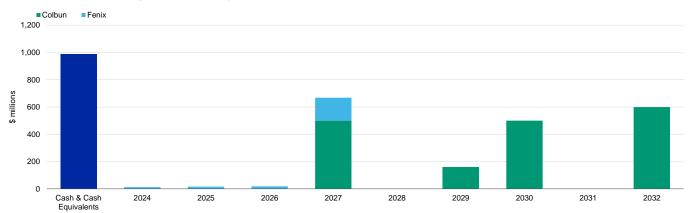
ESG Issuer Profile Scores and Credit Impact Scores for the rated entity/transaction are available on Moodys.com. In order to view the latest scores, please click here to go to the landing page for the entity/transaction on MDC and view the ESG Scores section.

Liquidity analysis

Colbun maintains strong liquidity and a comfortable debt maturity profile, with cash and cash equivalents of \$990 million as of March 2024 and not significant maturities in the 2024-2026 period. This cash balance will support its investment plan or potential acquisitions in accordance with the company's growth strategy, for example to pay for the ILAP's acquisition price (\$401 million). As of March 2024, Colbun's debt had an average life of 5.7 years and average cost of 3.8%. Colbún's debt is 100% US dollar denominated and 92% has a fixed rate. We expect that the cash position will decline as a result of its use to fund the investment plan and ILAP's acquisition, however, we expect that the company will maintain an adequate cash position of at least \$300 million. In 2027, Colbun has a \$500 million bond maturity that is likely to be refinanced.

Given Colbun's contractual position, with majority of its revenues coming from unregulated customers, its exposure to the stabilized prices (PEC) is limited. As of December 2023, Colbun had an accumulated account receivable of \$64 million related to the PEC, a manageable amount that represents slightly more than 10% of the cash flow from operations in the same year.

Exhibit 8
Consolidated debt schedule (as of March 2024)



Source: Company reports

Rating methodology and scorecard factors

The principal methodology we used for Colbun's credit analysis was the Unregulated Utilities and Unregulated Power Companies rating methodology. As depicted in the grid below, Colbun's current scorecard-indicated outcomes is Ba1, two notches below the current rating, explained mainly by the extraordinary dividend distribution in 2021 and the poor results in the same year because of hydro conditions. However, we expect the company to return to a normalized payout ratio of 50% in the coming years and better hydro conditions, supporting the forward-looking scorecard-indicated outcome of Baa2, in line with the assigned rating.

Exhibit 9
Rating factors
Colbun S.A.

Unregulated Utilities and Unregulated Power Companies Industry	Curre LTM Ma		Moody's 12-18 month forward view		
Factor 1 : Scale (10%)	Measure	Score	Measure	Score	
a) Scale (\$ billions)	Baa	Baa	Baa	Baa	
Factor 2 : Business Profile (35%)					
a) Market Diversification	Ва	Ва	Ва	Ba	
b) Hedging and Integration Impact on Cash Flow Predictability	Baa	Baa	Baa	Baa	
c) Market Framework & Positioning	Baa	Baa	Baa	Baa	
d) Capital Requirements and Operational Performance	Baa	Baa	Baa	Baa	
Factor 3 : Financial Policy (15%)	·				
a) Financial Policy	Baa	Baa	Baa	Baa	
Factor 4 : Leverage and Coverage (40%)					
a) (CFO Pre-W/C + Interest) / Interest (3 Year Avg)	5.0x	Baa	7.3x	Baa	
b) (CFO Pre-W/C) / Debt (3 Year Avg)	18.1%	Ва	24.6%	Baa	
c) RCF / Debt (3 Year Avg)	-7.8%	Caa	14.6%	Ва	
Rating:					
a) Scorecard-Indicated Outcome		Ba1		Baa2	
b) Actual Rating Assigned		Baa2		Baa2	

All figures and ratios are based on adjusted financial data and incorporate Moody's Global Standard Adjustments for Non-Financial Corporations. LTM = Last 12 months.

Moody's forecasts are Moody's opinion and do not represent the views of the issuer.

Sources: Moody's Financial Metrics™ and Moody's Ratings forecasts

Exhibit 10
Peer comparison
Colbun S.A.

		Colbun S.A. Jaa2 Stable			Americas S.A aa2 Stable			el Chile S.A. aa2 Stable			S Andes S.A. aa3 Stable		Empresas Pub B	olicas de Mede aa3 Stable	ellin E.S.P
	FY	FY	LTM	FY	FY	LTM	FY	FY	LTM	FY	FY	LTM	FY	FY	LTM
(in \$ millions)	Dec-22	Dec-23	Mar-24	Dec-22	Dec-23	Маг-24	Dec-22	Dec-23	Маг-24	Dec-22	Dec-23	Mar-24	Dec-22	Dec-23	Маг-24
Revenue	1,974	2,004	1,831	14,187	12,888	13,121	5,700	5,227	4,873	2,579	2,742	2,645	7,512	8,629	9,291
EBITDA	720	720	678	4,104	3,573	3,689	1,382	1,359	1,351	792	739	744	2,161	2,130	2,253
CFO Pre-W/C + Interest / Interest	5.8x	6.7x	6.3x	4.3x	4.0x	4.0x	4.8x	4.0x	3.5x	6.5x	2.7x	2.9x	4.4x	4.1x	4.2x
CFO Pre-W/C / Debt	22.9%	26.9%	26.4%	31.2%	24.8%	24.1%	17.6%	14.5%	11.9%	31.0%	15.4%	16.7%	23.5%	26.1%	26.9%
RCE / Deht	21.0%	9.5%	8.0%	24.3%	20.3%	19.9%	13.6%	5.6%	3.7%	28.4%	12.1%	13.5%	16.7%	21.2%	23.4%

All figures and ratios are based on adjusted financial data and incorporate Moody's Global Standard Adjustments for Non-Financial Corporations. LTM = Last 12 months.

 $Source: Moody's \ Financial \ Metrics {}^{\text{TM}}$

Exhibit 11 Moody's-adjusted cash flow metrics Colbun S.A.

(in \$ millions)	2019	2020	2021	2022	2023	LTM Mar-24
EBITDA	701.9	689.0	401.5	720.1	720.1	677.8
FFO	495.0	509.2	123.6	576.7	495.3	465.2
- Div	346.3	241.3	1,244.7	151.9	304.9	306.8
RCF	148.8	267.9	(1,121.2)	424.8	190.3	158.5
FFO	495.0	509.2	123.6	576.7	495.3	465.2
+/- ΔWC	2.7	(13.0)	44.1	(64.2)	76.6	87.8
+/- Other	(13.7)	(51.8)	84.6	(113.8)	43.6	59.1
CFO	484.1	444.4	252.3	398.7	615.4	612.1
- Div	346.3	241.3	1,244.7	151.9	304.9	306.8
- Capex	95.7	122.5	258.1	275.7	517.6	436.9
FCF	42.1	80.5	(1,250.6)	(28.9)	(207.1)	(131.6)
Debt / EBITDA	2.4x	2.7x	5.8x	2.8x	2.8x	2.9x
EBITDA / Interest	8.4x	9.1x	4.8x	7.5x	7.7x	6.9x
FFO / Debt	28.9%	27.6%	5.3%	28.6%	24.7%	23.4%
RCF / Debt	8.7%	14.5%	-47.9%	21.0%	9.5%	8.0%
Revenue	1,487.4	1,348.9	1,439.7	1,974.0	2,003.6	1,831.1
Interest Expense	83.4	76.0	83.3	95.5	93.7	98.8
Net Income	275.6	321.4	73.9	287.8	301.5	268.4
Total Assets	6,705.4	6,633.9	6,596.4	6,596.1	6,644.9	6,673.4
Total Liabilities	3,169.1	3,174.4	3,879.8	3,785.9	3,683.2	3,649.8
Total Equity	3,536.3	3,459.5	2,716.6	2,810.2	2,961.7	3,023.6

All figures and ratios are based on adjusted financial data and incorporate Moody's Global Standard Adjustments for Non-Financial Corporations.

Periods are fiscal year-end unless indicated.

LTM = Last 12 months.

Source: Moody's Financial Metrics™

Exhibit 12 Moody's-adjusted debt breakdown Colbun S.A.

(in \$ millions)	2019	2020	2021	2022	2023	LTM Mar-24
As reported debt	1,678.7	1,796.1	2,310.5	1,980.5	1,965.4	1,943.9
Pensions	37.0	47.7	32.0	37.8	40.4	40.4
Moody's – adjusted debt	1,715.7	1,843.7	2,342.5	2,018.3	2,005.8	1,984.2

All figures and ratios are based on adjusted financial data and incorporate Moody's Global Standard Adjustments for Non-Financial Corporations. LTM = Last 12 months.

Source: Moody's Financial Metrics $^{\text{TM}}$

Ratings

Exhibit 13

Category	Moody's Rating
COLBUN S.A.	
Outlook	Stable
Issuer Rating -Dom Curr	Baa2
Senior Unsecured	Baa2
Source: Moody's Ratings	

© 2024 Moody's Corporation, Moody's Investors Service, Inc., Moody's Analytics, Inc. and/or their licensors and affiliates (collectively, "MOODY'S"). All rights reserved. CREDIT RATINGS ISSUED BY MOODY'S CREDIT RATINGS AFFILIATES ARE THEIR CURRENT OPINIONS OF THE RELATIVE FUTURE CREDIT RISK OF ENTITIES, CREDIT COMMITMENTS, OR DEBT OR DEBT-LIKE SECURITIES, AND MATERIALS, PRODUCTS, SERVICES AND INFORMATION PUBLISHED OR OTHERWISE MADE AVAILABLE BY MOODY'S (COLLECTIVELY, "MATERIALS") MAY INCLUDE SUCH CURRENT OPINIONS. MOODY'S DEFINES CREDIT RISK AS THE RISK THAT AN ENTITY MAY NOT MEET ITS CONTRACTUAL FINANCIAL OBLIGATIONS AS THEY COME DUE AND ANY ESTIMATED FINANCIAL LOSS IN THE EVENT OF DEFAULT OR IMPAIRMENT. SEE APPLICABLE MOODY'S RATING SYMBOLS AND DEFINITIONS PUBLICATION FOR INFORMATION ON THE TYPES OF CONTRACTUAL FINANCIAL OBLIGATIONS ADDRESSED BY MOODY'S CREDIT RATINGS. CREDIT RATINGS DO NOT ADDRESS ANY OTHER RISK, INCLUDING BUT NOT LIMITED TO: LIQUIDITY RISK, MARKET VALUE RISK, OR PRICE VOLATILITY. CREDIT RATINGS, NON-CREDIT ASSESSMENTS ("ASSESSMENTS"), AND OTHER OPINIONS INCLUDED IN MOODY'S MATERIALS ARE NOT STATEMENTS OF CURRENT OR HISTORICAL FACT. MOODY'S MATERIALS MAY ALSO INCLUDE QUANTITATIVE MODEL-BASED ESTIMATES OF CREDIT RISK AND RELATED OPINIONS OR COMMENTARY PUBLISHED BY MOODY'S ANALYTICS, INC. AND/OR ITS AFFILIATES. MOODY'S CREDIT RATINGS, ASSESSMENTS, OTHER OPINIONS AND MATERIALS DO NOT CONSTITUTE OR PROVIDE INVESTMENT OR FINANCIAL ADVICE, AND MOODY'S CREDIT RATINGS, ASSESSMENTS, OTHER OPINIONS AND MATERIALS ARE NOT AND DO NOT PROVIDE RECOMMENDATIONS TO PURCHASE, SELL, OR HOLD PARTICULAR SECURITIES. MOODY'S CREDIT RATINGS, ASSESSMENTS, OTHER OPINIONS AND MATERIALS DO NOT COMMENT ON THE SUITABILITY OF AN INVESTMENT FOR ANY PARTICULAR INVESTOR. MOODY'S ISSUES ITS CREDIT RATINGS, ASSESSMENTS AND OTHER OPINIONS AND PUBLISHES OR OTHERWISE MAKES AVAILABLE ITS MATERIALS WITH THE EXPECTATION AND UNDERSTANDING THAT EACH INVESTOR WILL, WITH DUE CARE, MAKE ITS OWN STUDY AND EVALUATION OF EACH SECURITY THAT IS UNDER CONSIDERATION FOR PURCHASE, HOLDING, OR SALE.

MOODY'S CREDIT RATINGS, ASSESSMENTS, OTHER OPINIONS, AND MATERIALS ARE NOT INTENDED FOR USE BY RETAIL INVESTORS AND IT WOULD BE RECKLESS AND INAPPROPRIATE FOR RETAIL INVESTORS TO USE MOODY'S CREDIT RATINGS, ASSESSMENTS, OTHER OPINIONS OR MATERIALS WHEN MAKING AN INVESTMENT DECISION. IF IN DOUBT YOU SHOULD CONTACT YOUR FINANCIAL OR OTHER PROFESSIONAL ADVISER.

ALL INFORMATION CONTAINED HEREIN IS PROTECTED BY LAW, INCLUDING BUT NOT LIMITED TO, COPYRIGHT LAW, AND NONE OF SUCH INFORMATION MAY BE COPIED OR OTHERWISE REPRODUCED, REPACKAGED, FURTHER TRANSMITTED, TRANSFERRED, DISSEMINATED, REDISTRIBUTED OR RESOLD, OR STORED FOR SUBSEQUENT USE FOR ANY SUCH PURPOSE, IN WHOLE OR IN PART, IN ANY FORM OR MANNER OR BY ANY MEANS WHATSOEVER, BY ANY PERSON WITHOUT MOODY'S PRIOR WRITTEN CONSENT. FOR CLARITY, NO INFORMATION CONTAINED HEREIN MAY BE USED TO DEVELOP, IMPROVE, TRAIN OR RETRAIN ANY SOFTWARE PROGRAM OR DATABASE, INCLUDING, BUT NOT LIMITED TO, FOR ANY ARTIFICIAL INTELLIGENCE, MACHINE LEARNING OR NATURAL LANGUAGE PROCESSING SOFTWARE, ALGORITHM, METHODOLOGY AND/OR MODEL.

MOODY'S CREDIT RATINGS, ASSESSMENTS, OTHER OPINIONS AND MATERIALS ARE NOT INTENDED FOR USE BY ANY PERSON AS A BENCHMARK AS THAT TERM IS DEFINED FOR REGULATORY PURPOSES AND MUST NOT BE USED IN ANY WAY THAT COULD RESULT IN THEM BEING CONSIDERED A BENCHMARK.

All information contained herein is obtained by MOODY'S from sources believed by it to be accurate and reliable. Because of the possibility of human or mechanical error as well as other factors, however, all information contained herein is provided "AS IS" without warranty of any kind. MOODY'S adopts all necessary measures so that the information it uses in assigning a credit rating is of sufficient quality and from sources MOODY'S considers to be reliable including, when appropriate, independent third-party sources. However, MOODY'S is not an auditor and cannot in every instance independently verify or validate information received in the credit rating process or in preparing its Materials.

To the extent permitted by law, MOODY'S and its directors, officers, employees, agents, representatives, licensors and suppliers disclaim liability to any person or entity for any indirect, special, consequential, or incidental losses or damages whatsoever arising from or in connection with the information contained herein or the use of or inability to use any such information, even if MOODY'S or any of its directors, officers, employees, agents, representatives, licensors or suppliers is advised in advance of the possibility of such losses or damages, including but not limited to: (a) any loss of present or prospective profits or (b) any loss or damage arising where the relevant financial instrument is not the subject of a particular credit rating assigned by MOODY'S.

To the extent permitted by law, MOODY'S and its directors, officers, employees, agents, representatives, licensors and suppliers disclaim liability for any direct or compensatory losses or damages caused to any person or entity, including but not limited to by any negligence (but excluding fraud, willful misconduct or any other type of liability that, for the avoidance of doubt, by law cannot be excluded) on the part of, or any contingency within or beyond the control of, MOODY'S or any of its directors, officers, employees, agents, representatives, licensors or suppliers, arising from or in connection with the information contained herein or the use of or inability to use any such information.

NO WARRANTY, EXPRESS OR IMPLIED, AS TO THE ACCURACY, TIMELINESS, COMPLETENESS, MERCHANTABILITY OR FITNESS FOR ANY PARTICULAR PURPOSE OF ANY CREDIT RATING, ASSESSMENT, OTHER OPINION OR INFORMATION IS GIVEN OR MADE BY MOODY'S IN ANY FORM OR MANNER WHATSOEVER.

Moody's Investors Service, Inc., a wholly-owned credit rating agency subsidiary of Moody's Corporation ("MCO"), hereby discloses that most issuers of debt securities (including corporate and municipal bonds, debentures, notes and commercial paper) and preferred stock rated by Moody's Investors Service, Inc. have, prior to assignment of any credit rating, agreed to pay to Moody's Investors Service, Inc. for credit ratings opinions and services rendered by it. MCO and Moody's Investors Service also maintain policies and procedures to address the independence of Moody's Investors Service credit ratings and credit rating processes. Information regarding certain affiliations that may exist between directors of MCO and rated entities, and between entities who hold credit ratings from Moody's Investors Service, Inc. and have also publicly reported to the SEC an ownership interest in MCO of more than 5%, is posted annually at www.moodys.com under the heading "Investor Relations — Corporate Governance — Charter Documents - Director and Shareholder Affiliation

Moody's SF Japan K.K., Moody's Local AR Agente de Calificación de Riesgo S.A., Moody's Local BR Agência de Classificação de Risco LTDA, Moody's Local MX S.A. de C.V, I.C.V., Moody's Local PE Clasificadora de Riesgo S.A., and Moody's Local PA Calificadora de Riesgo S.A. (collectively, the "Moody's Non-NRSRO CRAs") are all indirectly wholly-owned credit rating agency subsidiaries of MCO. None of the Moody's Non-NRSRO CRAs is a Nationally Recognized Statistical Rating Organization.

Additional terms for Australia only: Any publication into Australia of this document is pursuant to the Australian Financial Services License of MOODY'S affiliate, Moody's Investors Service Pty Limited ABN 61 003 399 657AFSL 336969 and/or Moody's Analytics Australia Pty Ltd ABN 94 105 136 972 AFSL 383569 (as applicable). This document is intended to be provided only to "wholesale clients" within the meaning of section 761G of the Corporations Act 2001. By continuing to access this document from within Australia, you represent to MOODY'S that you are, or are accessing the document as a representative of, a "wholesale client" and that neither you nor the entity you represent will directly or indirectly disseminate this document or its contents to "retail clients" within the meaning of section 761G of the Corporations Act 2001. MOODY'S credit rating is an opinion as to the creditworthiness of a debt obligation of the issuer, not on the equity securities of the issuer or any form of security that is available to retail investors.

Additional terms for India only: Moody's credit ratings, Assessments, other opinions and Materials are not intended to be and shall not be relied upon or used by any users located in India in relation to securities listed or proposed to be listed on Indian stock exchanges.

Additional terms with respect to Second Party Opinions (as defined in Moody's Investors Service Rating Symbols and Definitions): Please note that a Second Party Opinion ("SPO") is not a "credit rating". The issuance of SPOs is not a regulated activity in many jurisdictions, including Singapore. JAPAN: In Japan, development and provision of SPOs fall under the category of "Ancillary Businesses", not "Credit Rating Business", and are not subject to the regulations applicable to "Credit Rating Business" under the Financial Instruments and Exchange Act of Japan and its relevant regulation. PRC: Any SPO: (1) does not constitute a PRC Green Bond Assessment as defined under any relevant PRC laws or regulations; (2) cannot be included in any registration statement, offering circular, prospectus or any other documents submitted to the PRC regulatory authorities or otherwise used to satisfy any PRC regulatory disclosure requirement; and (3) cannot be used within the PRC for any regulatory purpose or for any other purpose which is not permitted under relevant PRC laws or regulations. For the purposes of this disclaimer, "PRC" refers to the mainland of the People's Republic of China, excluding Hong Kong, Macau and Taiwan.

REPORT NUMBER

1414604

Contacts

Daniela Cuan *VP-Senior Analyst* daniela.cuan@moodys.com +54.11.5129.2617

Guillermo Guiran +52.55.1253.5743 Rosaldo, CFA Lead Ratings Associate guillermo.guiran@moodys.com